


.16 H LS

.17 i LS

Truck-mounted concrete pump BSF 38-5.16 H

Output up to 170 m³/h Delivery pressure up to 130 bar*



Note: Standard version. Dimensions and weights depend on truck, pump model and equipment. Dimensions in mm, MAN TGS 26.400. For illustration only.

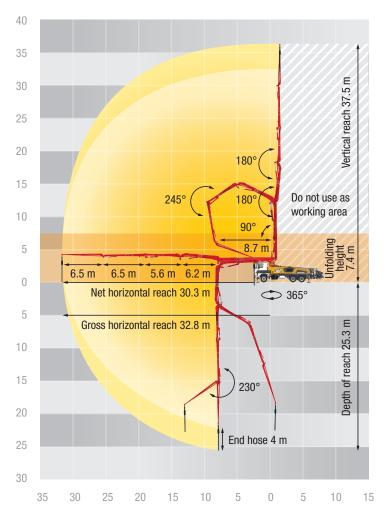
Technical data

Boom M38				
Sections			5	
Reach height		m	37.5	
Horizontal	gross	m	32.8	
reach	net	m	30.3	
Reach depth	max.	m	25.3	
Unfolding he	Unfolding height		7.4	
End hose ler	ngth	m	4	
Folding syste	em		RZ	
Delivery line			DN 125	

Pump		BSF	.16 H	.16 H LS	.17 I LS
Rod side	Output	m³/h	160	-	-
	Delivery pressure	bar	85	-	-
	Strokes	1/min.	31	-	-
Piston side	Output	m³/h	108	160	170
	Delivery pressure	bar	130	85	85
	Strokes	1/min.	21	26	26
	Delivery cylinder	Ømm	230	250	50 250
	Stroke	mm	2100	2100	2100

*) Delivery line boom max. 85 bar.

All data maximum theoretical.

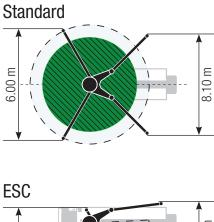


BSF 38-5 Reach information diagram, Support

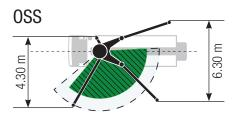
Delivery scope Standard Line

Agitator radio remote/on site controlled
Agitator safety switch off automatically, depending on pump application
Agitator safety switch off, RFID control with startup protection
Boom tray switch with alarm unit "boom not in boom cradle", RFID
Bracket for hammer and trowel
CAN-Bus system
Cardan shaft maintenance free
Central lubrication hopper, A-hinge and slew bearing
Chassis horn via remote control on hopper
Cleaning hose 10m incl. Bracket and spray nozzle
Compressed air connection rear side
Concrete hopper with agitator
Connection for filling water tank
Connections for hydraulic emergency supply (boom)
Container for sponge balls
Cooling unit integrated in support leg
deck delivery line in standard quality
Delivery cylinder chrome-plated

Delivery line (1-layer)
Delivery note box, plastics
Diagnose interface
End hose 4.0 m DN 125 5,5"
Ergonic 2.0
Ergonic Pump System (EPS) incl. Ergonic Output Control (EOC)
Ergonomic water hose reel at riser pipe
Flushing water pump 160 l/min 25 bar
Fully extended support
Hand rail left and guardrail right
Hinged elbow with cleaning port
Hydraulic hose for replacement in hose pack
LED lighting hopper
LED lighting modul control box, left and right side
LED lighting of control points
LED lighting pump/water tank
Operating manual certified (1x paper, 1x CD-ROM), spare part list
Operation point at hopper for draining water pipe
Painting: 3-colored Putzmeister standard







Support width based on center of support leg

Platform non-skid	
Radio remote control with Ergonic Graphic Displa (EGD-RC)	ıy
Rubber collar on concrete hopper	
Safety eyebolt for maintenance at rotary head	
Setup frame screwed	
Soiling indicator hydraulic oil filter on RGD-RC (display radio remote control)	
Spectacle wear plate DURO 22	
Splash guard, fixed	
Stainless step to platform right hand side	
S-transfer tube switchover fast/slow	
Support plates (4x)	
Swivel support plates	
tool set incl. standard equipment	
Towing eye	
Wash-out port lid with slide pin	
Water supply at hopper	
Water tank 700 I with level indication	
Wear resistant delivery line elbow with extension both sides	on

Putzmeister Concrete Pumps GmbH | P.O. Box 2152 | 72629 Aichtal | Tel. +49 7127 599-0 | Fax +49 7127 599-520 | pmw@putzmeister.com Right to make amendments reserved | © by Putzmeister | All rights reserved | Printed in Germany | 1901